

Annual Report 2017

(Incorporated in Bermuda with limited liability (Stock Code: 1038)

## GLOBAL INFRASTRUCTURE PLAYER




A Leading Player in the Global Infrastructure Arena


CKI is a global infrastructure company that aims to make the world a better place through a variety of infrastructure investments and developments in different parts of the world. The Group has diversified investments in Energy Infrastructure, Transportation Infrastructure, Water Infrastructure, Waste Management, Waste-to-energy, Household Infrastructure and Infrastructure Related Businesses. Its investments and operations span Hong Kong, Mainland China, the United Kingdom, Continental Europe, Australia, New Zealand and North America.

#### CONTENTS





- 008 Ten-year Financial Summary
- 010 Chairman's Letter
- 016 Group Managing Director's Report
- **021** Long Term Development Strategy
- 022 Awards
- 026 Business Review
  - 028 Investment in Power Assets
    - 030 Infrastructure Investments in United Kingdom
    - 036 Infrastructure Investments in Australia
    - 044 Infrastructure Investments in New Zealand
    - 046 Infrastructure Investments in Continental Europe
    - 049 Infrastructure Investments in Canada
    - 052 Infrastructure Investments in Mainland China
  - 054 Investments in Infrastructure Related Businesses
- 056 Financial Review
- 058 Board and Key Personnel
- 073 Report of the Directors
- 088 Independent Auditor's Report
- 094 Consolidated Income Statement
- 095 Consolidated Statement of Comprehensive Income
- 096 Consolidated Statement of Financial Position
- 097 Consolidated Statement of Changes in Equity
- 098 Consolidated Statement of Cash Flows
- 099 Notes to the Consolidated Financial Statements
- **157** Principal Subsidiaries
- **158** Principal Associates
- 160 Principal Joint Ventures
- 162 Schedule of Major Properties
- **163** Corporate Governance Report
- 189 Environmental, Social and Governance Report
- **199** Risk Factors
- 205 Project Profiles
- **214** Corporate Information and Key Dates



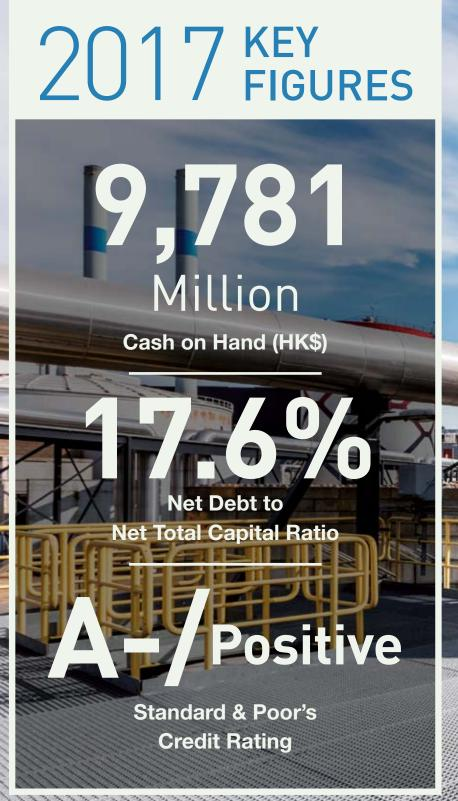
# 2017 Key figures

21 **Consecutive years of** dividend growth since

10,256 Profit attributable to shareholders (HK\$ million)

listing







#### THE BUSINESS

#### Investment in

#### **POWER ASSETS**

Power Assets

## Infrastructure Investments in AUSTRALIA

- SA Power Networks
- Victoria Power Networks
- Australian Gas Networks
- Australian Energy Operations
- DUET

## Infrastructure Investments in CONTINENTAL EUROPE

- Dutch Enviro Energy
- Portugal Renewable Energy
- ista

## Infrastructure Investments in MAINLAND CHINA

- Shen-Shan Highway (Eastern Section)
- Shantou Bay Bridge
- Tangshan Tangle Road
- Changsha Wujialing and Wuyilu Bridges
- Jiangmen Chaolian Bridge
- Panyu Beidou Bridge

#### Infrastructure Investments in UNITED KINGDOM

- UK Power Networks
- Northumbrian Water
- Northern Gas Networks
- Wales & West Gas Networks
- Seabank Power
- Southern Water
- UK Rails

### Infrastructure Investments in **NEW ZEALAND**

- Wellington Electricity
- EnviroNZ

#### Infrastructure Investments in CANADA

- Canadian Power
- Park'N Fly
- Canadian Midstream Assets
- Reliance Home Comfort

#### Investments in

#### INFRASTRUCTURE RELATED BUSINESSES

- Alliance Construction Materials
- Green Island Cement
- Green Island Cement (Yunfu)
- Guangdong Gitic Green Island Cement
- Siquijor Limestone Quarry



#### 21 YEARS OF CONTINUOUS DIVIDEND GROWTH SINCE LISTING

#### PROFIT ATTRIBUTABLE TO SHAREHOLDERS SINCE LISTING

